


Cambridge Assessment International Education

Cambridge International Advanced Subsidiary and Advanced Level

PHYSICS 9702/35

Paper 3 Advanced Practical Skills 1 CONFIDENTIAL INSTRUCTIONS

October/November 2019



This document gives details of how to prepare for and administer the practical exam.

The information in this document and the identity of any materials supplied by Cambridge International are confidential and must NOT reach candidates either directly or indirectly.

The supervisor must complete the report at the end of this document and return it with the scripts.

If you have any queries regarding these confidential instructions, contact Cambridge International stating the centre number, the syllabus and component number and the nature of the query.

email info@cambridgeinternational.org

phone +44 1223 553554 fax +44 1223 553558

This document consists of 8 printed pages.



General information about practical exams

Centres must follow the guidance on science practical exams given in the Cambridge Handbook.

Safety

Supervisors must follow national and local regulations relating to safety and first aid.

Only those procedures described in the question paper should be attempted.

Supervisors must inform candidates that materials and apparatus used in the exam should be treated with caution. Suitable eye protection should be used where necessary.

Before the exam

- The packets containing the question papers must **not** be opened before the exam.
- It is assumed that standard school laboratory facilities, as indicated in the *Guide to Planning Practical Science*, will be available.
- Spare materials and apparatus for the tasks set must be available for candidates, if required.

During the exam

- It must be made clear to candidates at the start of the exam that they may request spare materials and apparatus for the tasks set.
- Where specified, the supervisor must perform the experiments and record the results as instructed. This must be done out of sight of the candidates, using the same materials and apparatus as the candidates.
- Any assistance provided to candidates must be recorded in the supervisor's report.
- If any materials or apparatus need to be replaced, for example, in the event of breakage or loss, this must be recorded in the supervisor's report.

After the exam

- The supervisor must complete a report for each practical session held and each laboratory used.
- Each packet of scripts returned to Cambridge International must contain the following items:
 - the scripts of the candidates specified on the bar code label provided
 - the supervisor's results relevant to these candidates
 - the supervisor's reports relevant to these candidates
 - seating plans for each practical session, referring to each candidate by candidate number
 - the attendance register.

Specific information for this practical exam

The supervisor must be a teacher of Physics or other competent physicist. During the exam, the supervisor (NOT the invigilator) should obtain a sample set of numerical results by following the relevant steps in the question paper. The results should be clearly labelled 'Supervisor's results' and recorded on the supervisor's report or on a spare copy of the question paper.

Organisation of the exam

- The number of sets of apparatus provided for each experiment should be $\frac{1}{2}N$, where N is the number of candidates taking the exam.
- Candidates should not be provided with any additional apparatus beyond that specified in these instructions.
- Candidates should be allowed access to the apparatus for each experiment for one hour only.
- After spending one hour on one experiment, candidates should change over to the other experiment.
- The order in which a candidate attempts the two experiments is immaterial.

Assistance to candidates

- Candidates should be informed that, if they find themselves in real difficulty, they may ask the supervisor for practical assistance, but that the extent of this assistance will be reported to the Examiner, who may not award full credit for the relevant skills.
- Assistance should only be given when it is asked for by a candidate or where apparatus is seen to have developed a fault.
- Assistance should be restricted to enabling candidates to make observations and measurements. Observations and measurements must **not** be made for candidates, and no help should be given with data analysis or evaluation.
- In cases of faulty apparatus that prevent the required measurements being taken, the supervisor should allow extra time to give the candidate a fair opportunity to perform the experiment as if the fault had not been present.
- Any assistance or extra time given to candidates must be recorded in the supervisor's report.

Materials and apparatus for Question 1 (per set of apparatus unless otherwise specified)

- Stand of height at least 60 cm.
- Clamp.
- Boss.
- Cork. See Note 1.
- Nail. See Note 1.
- 26 steel paper clips. See Note 2.
- Sphere of modelling clay (e.g. Plasticine) of mass 25 g. See Note 2.
- Metre rule with a millimetre scale.
- Stop-watch reading to 0.1s or better.

Notes

1 The nail should have a diameter in the range 2–3 mm and approximate length 7 cm. The nail should be pushed firmly into the centre of the cork, as shown in Fig. 1.1.

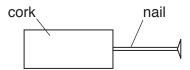


Fig. 1.1

2 Each paper clip should have an approximate length of 3 cm.

25 of the clips should be linked together to form a chain.

The 25th clip at one end of the chain should be inserted through the centre of the sphere of modelling clay until it just emerges from the other side.

The 26th clip should be used to secure the chain at the bottom of the sphere as shown in Fig. 1.2.

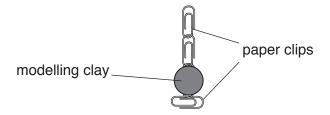


Fig. 1.2

The 10 clips in the chain above the sphere should be covered in non-transparent tape as shown in Fig. 1.3.




Fig. 1.3

14 clips should now be visible above the taped section of the chain.

3 The apparatus should be laid out on the bench. If it is to be used by another candidate, then it should be restored to its original state.

Materials and apparatus for Question 2 (per set of apparatus unless otherwise specified)

- Two bar magnets. See Note 1.
- Three steel paper clips without plastic covering, each of approximate length 3 cm. See Note 1.
- Wooden board with approximate dimensions 50 cm × 15 cm × 1 cm. See Note 2.
- Wooden block with approximate dimensions 8 cm × 3 cm × 1 cm.
- 100 g slotted mass.
- 1 g of adhesive putty (e.g. Blu-Tack).
- 180° protractor with 1° divisions.
- Metre rule with a millimetre scale.
- Small container for the adhesive putty.

Notes

1 The magnets should each be able to support the three disconnected steel paper clips, as shown in Fig. 2.1.

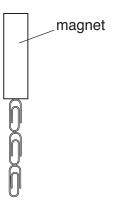


Fig. 2.1

One magnet should be labelled A and the other should be labelled B.

2 A line should be drawn on one face of the board at its midpoint, as shown in Fig. 2.2.

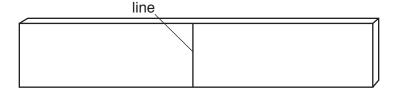


Fig. 2.2

3 The apparatus should be laid out on the bench. If the apparatus is to be used by another candidate, then it should be restored to its original state. Any adhesive putty should be removed from the apparatus and returned to the small container.

Supervisor's report

Syllabus and component number			/		
Centre number					
Centre name	 	 		 	
Time of the practical session	 	 		 	
Laboratory name/number	 	 		 	

Give details of any difficulties experienced by the centre or by candidates (include the relevant candidate names and candidate numbers).

You must include:

- any difficulties experienced by the centre in the preparation of materials
- any difficulties experienced by candidates, e.g. due to faulty materials or apparatus
- any specific assistance given to candidates.

_	_		_	
De	rla	ırat	i۸	n

Dec	araı	ion
1	Eac	n packet that I am returning to Cambridge International contains the following items:
		the scripts of the candidates specified on the bar code label provided
		the supervisor's results relevant to these candidates
		the supervisor's reports relevant to these candidates
		seating plans for each practical session, referring to each candidate by candidate number
		the attendance register
2	labe	ere the practical exam has taken place in more than one practical session, I have clearly led the supervisor's results, supervisor's reports and seating plans with the time and ratory name/number for each practical session.
3		ve included details of difficulties relating to each practical session experienced by the centre y candidates.
4		ve reported any other adverse circumstances affecting candidates, e.g. illness, bereavement imporary injury, directly to Cambridge International on a special consideration form.
Sig	ned .	(supervisor)
Nar	ne (ir	block capitals)
	. = 0	222020000000

© UCLES 2019 9702/35/CI/O/N/19